

"A Study to Assess the Effect of Nutrition Education Programme on Dietary Habits in terms of Knowledge and Attitude among College Students"

Received: 25 October 2022, Revised: 26 November 2022, Accepted: 28 December 2022

1. Mrs. Dhara Vyas (Author and Corresponding author)

Associate professor cum Head of Department Child Health Nursing, Dinsha Patel College of Nursing, Nadiad, Gujarat, India

E-mail ID: dharasmile24@gmail.com

2. Ms. Prakruti Patel,

3. Ms. Vaibhavi Parmar

2 & 3. Nursing Tutor, Dinsha Patel College of Nursing, Nadiad, Gujarat, India

Key Words

Knowledge, Attitude, Effectiveness, Nutrition Education Programme, Healthy Dietary Habits, Adolescents.

Abstract

College students are at risk for making poor dietary preferences that can cause major health problems. The perfect fraction of food and nutrition starting from our early stages of life plays a vital role in the later life. OBJECTIVES: 1.To assesses the level of knowledge and attitude on Dietary Habits.2. To evaluate the effectiveness of Nutrition Education program on Dietary Habits AIM: The study was aimed to assess the effectiveness of Nutrition Education Programme on Dietary Habits in terms of Knowledge and Attitude among Students of Mahila Arts College Nadiad, Gujarat.

Methodology: A quasi-experimental (pretest- posttest control group) design was employed in Mahila Arts College Nadiad, Gujarat. The simple random sampling technique was used to draw sixty college students as samples. A structured pretested knowledge assessment questionnaire consisting of 25 questions and Five Point Likert Attitude Scale (20 items) on healthy dietary habits was used. Lesson plan along with appropriate flipbook had been utilized for teaching. On the 7th day, post test was conducted using the same questionnaire. The total sample size was 60 college students.

Result: Nutrition Education Program was imparted and knowledge and attitude regarding dietary habits was assessed. Knowledge on dietary habits was assessed pre and post-intervention, the mean score of knowledge on dietary habits during pre-intervention was 7.78 ± 1.59 and post-intervention was 10.28 ± 2.92 . There was significant (p<0.05) improvement observed regarding knowledge on dietary habits after intervention. Similarly, mean score of attitude on diet habits before intervention and post intervention were 49.82 ± 4.94 and 54.55 ± 6.74 respectively. Significant (p<0.05) improvement was observed also in the attitude of the subjects post-intervention. It confirms the positive impact of nutrition education program.

Conclusion

This Nutrition Education Programme improved healthy dietary habits among college students. Results suggest that a scaled-up initiative using existing colleges and health resources could change dietary habits in a large population over time. The nutrition education programme also provided lessons for implementing and evaluating similar nutrition programmes.



1 Introduction

Nutrition education is very important for the health of the college students. It is defined as a term linked to the daily requirements of healthy eating. It is used in strategies, preparation, and research by the public1. Skipping the daily meals which leads to under nutrition, and at the same time, consuming junk food and fast food which leads to overweight, is very common among adolescents revealing the double edge of the issue.2 Nutrition plays an important role in the development of children and in the prevention of disease. It is important for good health andthe proper functioning of human body 3. Nutrition education is any combination of academic strategies, which go along with environmental supports, planned to facilitate optional adoption of food choices and other food and nutritionrelated behaviors favorable to health and well-being.4 Nutrition education is delivered through various different sites and involves activities and action at the individual and community levels.5 Nutrition knowledge is an vital element of health awareness. Many factors are included in nutrition knowledge, out of which some are taste, convenience, cost, food security, and cultural beliefs.6 To provide a baseline for the evaluation of intervention programs, the most effective surveys are the KAP (knowledge, attitudes, and practices) surveys.7 Nutrient intake and diet habits are characterized by meal pattern and nutrient intake; meal patterns can affect body fat, bone density and many other situations. Moreover, snacking, skipping of meals, adoption of specific diets, and fastfood eating are the key aspects of meal patterns. Different socioeconomic factors are responsible for different preferences and dietary habits of an individual. The total consumption of junk foods and fatty foods should be decreased while the intake of fruits and vegetables should be increased.

2. Objectives of the study were

- 1. To assesses the level of knowledge and attitude on Dietary Habits.
- To evaluate the effectiveness of Nutrition Education program on Dietary Habits.

3. Methods

A quasi experimental study was conducted in 2021 by distributing a self structured Questionnaire among the college students. A brief description of study objectives was explained and by convenience, those who agreed is respond to the questionnaire confirmed their agreement through signing the consent form. Participants who were not willing to participate were excluded. This study was approved by institutional research committee of the Dinsha Patel College of Nursing, Nadiad, Gujarat. Participation was with assurance voluntary about the confidentiality of their information, as no identifiers or personal information were collected.

The data collection tool comprised of 3 section, namely the participant's demographic detail, structured pretested knowledge assessment questionnaire consisting of 25 questions and Five Point Likert Attitude Scale (20 items) on healthy



dietary habits. Participant's detail include Gender, Age in years, Religion, Education (UG programme), Monthly Family Income, Family History of Obesity, Hemoglobin level, BMI, Using Nutrient supplements ,Type of Family, Type of dietary food. Knowledge assessment questionnaire includes 25 items where < 50% score for poor knowledge, 50-70 % indicates average knowledge and > 70% indicates good knowledge. The higher score indicates good knowledge. Five point Likert Attitude Scale include 20 items. The higher score indicates good attitude. The concurrent validity and reliability were obtained by Cronbach's alpha 0.89, 0.77 for knowledge and attitude domain respectively.

4. Results

Among 60 samples, 60 (100%) were female. The sample comprised 55 (92%) children aged 17-20 years, 03 (05%) aged 21-24 years and 02(03%) aged >24 years. 49(82%) were Hindu, 5(08%) were Muslim, 4(7%) were Christian and 2(03%) were belong to other cast. 25 (41%) studied in 1st year, 20 (33%) studied in 2nd year and 15(25%) studied in 3rd year. Monthly Family Income of 33(55%) students was less than 10000, of 21(35%) students was between 10000-20000 and of 5(08%) students was between 20000-50000. 48(80%) students had no any family history of obesity, 6(10%)students had obese siblings and 6(10%)students had obese relatives. 11(18%) students had less than 9gm/dl hemoglobin level, 48(80%) students had 9-11gm/dl hemoglobin level and 1(2%) students had more than 11gm/dl hemoglobin level. 29(48%) students were underweight, 24(40%) students had normal weight, 04(07%) students had overweight, 02(03%)students were belong to obesity class I and 01(02%) students were belong to obesity class II. 60(100%) students were not using any nutrient supplements. 36(60%) students were living in the joint family, 19(32%) students were living in the nuclear family and 05(08%) students were belongs to other type. 41(68%) family students were Vegetarian, 12(30%) students were Nonvegetarian and 07(12%) students were Eggitarian.

The overall Mean Score and SD of Knowledge and Attitude before intervention were 7.78±1.59 49.82±4.94 and respectively. The overall Mean Score and SD of Knowledge and Attitude after implementing Nutrition Education Programme were 10.28 ± 2.92 and 54.55±6.74 respectively.

Table: 1 Analysis and Interpretation of the
Demographic Data. [N=60]

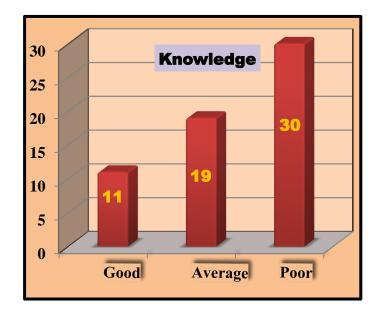
Demogra	nhic Data	Frequen	Percenta	
Demographic Data		cy	ge	
Gender	Female	60	100%	
	Other	0	0%	
Age in years	17-20	55	92%	
	21-24	03	5%	
	More than 24	02	3%	
Religion	Hindu	49	82%	
	Muslim	5	8%	
	Christian	4	7%	

Journal of Coastal Life Medicine

	Other	2	3%		
Education	1 st Year	25	41%		
	2 nd Year	20	33%		
	3 rd year	15	25%		
	10000-	01	2504		
(UG	20000	21	35%		
programm e)	20000-	5	90/		
6)	30000	5	8%		
	Above	0	0%		
	30000	0			
Family	No any	48	80%		
History of	Siblings	0	0%		
Obesity	Relatives	0	0%		
	Less				
	than	11	18%		
	9gm/dl				
Hemoglob	9 to	48	80%		
in level	11gm/dl	10	0070		
	More		2%		
	thant	01			
	11gm/dl				
	Under	29	48%		
	weight	-			
	Normal	24	40%		
	weight				
	Over	04	7%		
BMI	weight				
	Obesity	02	3%		
	Class-I				
	Obesity	01	2%		
	Class-II		0%		
	Obesity Class-III	0			
	Protein				
Using Nutrient suppleme nts	powder	0	0%		
	Multi				
	vitamin	0			
	tablet	0			
	Iron and		0%		
	folic acid	0			
	Tone acid				

	tablet				
	В		0%		
	Complex	0			
	tablet				
	Calcium	0	0%		
	tablet	0			
	No any	60	100%		
Type of Family	Joint	36	60%		
	Nuclear	19	32%		
	Other	5	8%		
	Vegetari	41	68%		
	an	41			
Type of	Non				
dietary	vegetaria	12	30%		
food	n				
	Eggitaria	7	12%		
	n	/			

ISSN: 2309-5288 (Print) ISSN: 2309-6152 (Online) CODEN: JCLMC4



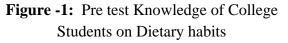
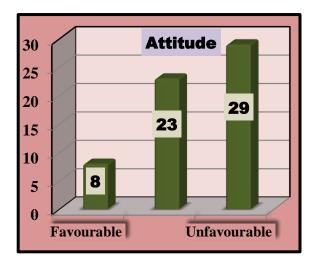


Figure 1 depicts the Pre test Knowledge of College Students on Dietary habits. 11 College Students had a Good Knowledge



regarding the Dietary habits, 19 students have average knowledge regarding the Dietary habits while 30 students have Poor Knowledge regarding the Dietary habits which shows that majority of the students have poor knowledge regarding the dietary habits before intervention.



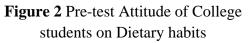


Figure 2 depicts the Pre test Attitude of College Students on Dietary habits. 8 College Students had a favourable attitude towards the Dietary habits, 23 students had a Moderately favourable attitude towards the Dietary habits while 29 students had a unfavourable attitude towards the Dietary habits which shows that majority of the students have unfavourable attitude towards the Dietary habits before intervention.

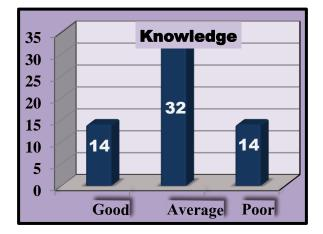


Figure - 3: Post test Knowledge of College Students on Dietary habits

Figure 3 depicts the Post test Knowledge of College Students on Dietary habits. 14 College Students had a Good Knowledge regarding the Dietary habits, 32 students have average knowledge regarding the Dietary habits while 14 students have Poor Knowledge regarding the Dietary habits which shows that Nutrition Education Programme had Positive impact on the knowledge of Students towards the dietary habits.

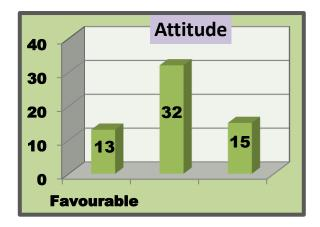
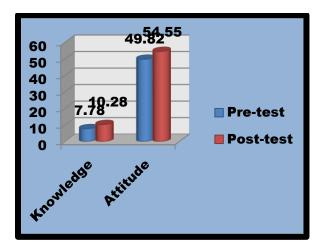


Figure - 4: Post test Attitude of College Students on Dietary habits



Figure 4 depicts the Post test Attitude of College Students on Dietary habits. 13 College Students had a favorable attitude towards the Dietary habits, 32 students had a moderately favorable attitude towards the Dietary habits while 15 students had a unfavorable attitude towards the Dietary habits which shows that Nutrition Education Programme had Positive impact on the Attitude of Students towards the dietary habits.



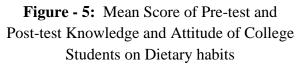


Figure 5 depicts the Mean Score of Pre-test and Post-test Knowledge and Attitude of College Students on Dietary habits. Mean score of Pre-test Knowledge and Attitude is 7.78 and 49.82 respectively. After the implementation of nutritional education programme the Mean score of Knowledge and Attitude is 10.28 and 54.55 respectively. It shows that Nutrition Education Programme had Positive impact on the Knowledge and Attitude of Students towards the dietary habits.

Table 2: Paired't' test to assess the post-
test nutrition education programme on
knowledge of dietary habits among college
students.

Lev	P	re te	est	Post test			Dif	't'
el of kno wle dge	M ea n	S D	M ea n %	M e a n	S D	M ea n %	fer enc e in me an	val ue p- val ue
Ov era ll	7. 78 15 9	1 5 9	12 .9 6 %	1 0. 2 8	2 9 2	17 .1 3 %	2.4 924 1	't'= 5.82 06 P<0 .001 *** HS

Table-2: paired't' test to assess the post-test nutrition education programme on knowledge of dietary habits among college students, the mean pre-test level of knowledge is 7.78159, standard deviation is 1.59 and the mean % is 12.96. paired't' test to assess the post-test nutrition education programme on knowledge of dietary habits among college students, the mean post-test level of knowledge is 10.28, standard deviation is 2.92 and the mean % is 17.13. The mean difference between pre-test and post-test is 2.49241, the p-value is 5.8206 (p<0.001***) which is highly significant.



Table 3: Paired 't' test to assess the post-test nutrition education programme onattitude towards dietary habits amongcollege students

Le	Pre test			Post test			Diff	't'
vel of att itu de	M ea n	S D	M ea n %	M ea n	S D	M ea n %	onn ere nce in me an	valu e p- valu e
Ov er all	4 9. 8 2	4 9 4	83. 03 %	5 4. 5 5	6 7 4	28. 55 %	4.7 3	't'= 4.38 44 P<0 .001 *** HS

Table-3: paired't' test to assess the post-test nutrition education programme on attitude of dietary habits among college students, the mean pre-test level of attitude is 49.82, standard deviation is 4.94 and the mean % is 83.03. paired't' test to assess the post-test nutrition education programme on attitude of dietary habits among college students, the mean post-test level of attitude is 54.55, standard deviation is 6.74 and the mean % is 28.55. The mean difference between pretest and post-test is 4.73, the p-value is 4.3844 (p<0.001***) which is highly significant.

5. Discussion

Our study found that the Post-test Knowledge and Attitude of college students regarding the Dietary habits was higher than the Pre-test Knowledge and Attitude. It means that Nutrition Education Programme has Positive impact on the Knowledge and Attitude of college students regarding the Dietary habits.

6. Conclusion

This study reports that Nutrition Education Programme improved healthy dietary habits among college students. Results suggest that a scaled-up initiative using existing colleges and health resources could change dietary habits in a large population over time. The nutrition education programme also provided lessons for implementing and evaluating similar nutrition programmes.

Ethics Declaration and Consent

Dinsha Patel College of Nursing institute ethics committee reviewed this study and granted ethical approval. Consent has been obtained from all participants.

List Of References

- Vidgen HA, Gallegos D. Defining food literacy and its components. Appetite. 2014 May;76:50-9. doi: 10.1016/j.appet.2014.01.010. Epub 2014 Jan 22. PMID: 24462490.
- [2] <u>https://pubmed.ncbi.nlm.nih.gov/24462490/</u>
- Kotecha PV, Patel SV, Baxi RK, Mazumdar VS, Shobha M, Mehta KG, et al. Dietary pattern of schoolgoing adolescents in urban Baroda, India. J Health Popul Nutr. 2013;31:490–6. [PMC free article] [PubMed] [Google Scholar]
- [4] <u>https://www.ncbi.nlm.nih.gov/pmc/articles/P</u> <u>MC7482626/#ref8Covington</u>,



- [5] Ohlhorst SD, Russell R, Bier D, Klurfeld DM, Li Z, Mein JR, Milner J, Ross AC, Stover P, Konopka E. Nutrition research to affect food and a healthy life span. Am J Clin Nutr. 2013 Aug;98(2):620-5. doi: 10.3945/ajcn.113.067744. Erratum in: Am J Clin Nutr. 2014 Sep;100(3):988. PMID: 23783290; PMCID: PMC6410898.
- [6] <u>https://www.ncbi.nlm.nih.gov/pmc/articles/P</u> <u>MC4135509/</u>
- [7] Curtis, Alexa C. (2015) "Defining adolescence," Journal of Adolescent and Family Health: Vol. 7 : Iss. 2, Article 2.
- [8] <u>https://scholar.utc.edu/jafh/vol7/iss2/2</u>
- [9] Saeed A, Javed A., et al., A Comparative Analysis of Nutrition Education Intervention on Food Choices of Public and Private Preschool Children in Lahore, Pakistan. Proceeding SZPGMI Vol. 2016;30(1):49-53.
- [10] <u>https://www.researchgate.net/publication/31</u> 7534057_A Comparative_Analysis_of_Nut rition_Education_Intervention_on_Food_Ch oices_of_Public_and_Private_Preschool_Ch ildren_in_Lahore_Pakistan
- [11] Spronk I, Kullen C, Burdon C, O'Connor H. Relationship between nutrition knowledge and dietary intake. Br J Nutr. 2014 May 28;111(10):1713-26. doi: 10.1017/S0007114514000087. Epub 2014 Mar 13. PMID: 24621991.
- [12] https://pubmed.ncbi.nlm.nih.gov/24621991/
- [13] Rathod GB, Rathod S., at el., Study of knowledge, attitude and practice of general population of Waghodia towards Diabetes mellitus. International Journal of Current Research and Review. 2014;6(1):63.
- [14] <u>https://ijcrr.com/uploads/980_pdf.pdf</u>
- [15] Omidvar S and Begum K. Dietary pattern, food habits and preferences among adolescent and adult student girls from an urban area, South India. Indian J

Fundamental Applied Life Sci. 2014; 4(2):465-73.

- [16] <u>https://www.cibtech.org/J-LIFE-</u> <u>SCIENCES/PUBLICATIONS/2014/Vol-4-</u> <u>No-2/JLS-072-088-</u> <u>SHABNAM%20OMIDVAR-Food-</u> <u>Preferences.pdf</u>
- [17] <u>https://www.indiacode.nic.in/acts-in-</u> pdf/2016/201602.pdf%20.%201
- [18] Ansdell, G "Diagnostic and statistical manual of mental disorders, Fourth Edition" TextRevision, Washington, DC: American Psychiatric Association, 2011, pp310 - 320
- [19] Bhaskar Rao "Methods of bio statistics" (2nd edition), 2004, Hyderabad: Paras Publishing, p- 280.
- [20] Bowker J. "The Oxford Dictionary of World Religions", New York: Oxford UniversityPress; 1997. pp. 1058–9.
- [21] Dr.Young "Reduction of stress among nursing students", The University of Victoriacommunity newspaper, (2000) July 14, pp – 55-65.
- [22] Fiona Timmins, (2002) "Stress in 12 areas among nursing students". Journal of NursingManagement Volume 13 Issue 6, Pages 477 – 482
- [23] Brown RP, Gerbarg PL. 2005, Sudarshan Kriya Yogic Breathing in the Treatment ofStress, Anxiety, and Depression, Part I — Neurophysiologic Model. J AlternComplement Med,1:189–201. [PubMed]
- [24] Eun Y Lee, Rampes H, Tuffrey V, Richardson J, Pilkington K, Ramaratnam S. Yoga foranxiety: A systematic review of the research evidence. Br J Sports Med. 2011;39:884–91. [PMC free article] [PubMed]



- [25] DuttaParul:"A BOOK OF PEDIATRIC NURSING"2nd edition Published by Jaypee, India.
- [26] Basavanthappa .B.T:"BOOK OF NURSING RESEARCH" 2nd edition, Jaypeebrothersmedical publisher, Pvt. Ltd, New Delhi.
- [27] Grove Burns:"A TEXTBOOK OF UNDERSTANDING NURSING RESEARCH BUILDING AND EVIDENCE BASED ON PRACTICE" 4thedition Published by Elsevier in India.
- [28] Aggrawal C.S.:"A TEXTBOOK OF BIO STATISTICS' FOR MEDICAL AND
- [29] NURSING STUDENTS" ,1st edition 2010, Published by lotus publisher.
- [30] MarlowDorothy:(2009) "A TEXT BOOK OF PEDIATRIC NURSING" 6th edition, Elsevier publication India.
- [31] Dr. Sharma Suresh K.: "A BOOK OF NURSING RESEARCH AND STATISTICS' Elsevier publication Pvt. Ltd. India.